Cancer
Cardiovascular Disease
Cytokine Chemokines,
Growth Factors
Diabetes
Gene Expression
Genotyping
Immunoglobulin Isotyping
MicroRNA Expression
Signal Transduction
Toxicology

**MAGNETIC SEPARATION ENABLED** 

# Bio-Plex<sup>®</sup> Precision Pro<sup>™</sup> Human Cytokine Assay Panel

Human IL-1 $\beta$ , IL-2, IL-4, IL-5, IL-6, IL-10, IL-12 (p70), IL-13, IFN- $\gamma$ , TNF- $\alpha$ 

- Sensitivity and reproducibility
- Convenient kit format
- Magnetic or vacuum separation



# **Precise Multiplex Measurement**

The Bio-Plex Precision Pro human cytokine assay panel accurately measures 10 commonly assayed cytokines, delivering highly reproducible results and exceptional sensitivity. Expert support, quality reagents, and provided controls ensure consistent results from one experiment to the next.

Use the Bio-Plex Precision Pro human cytokine assay panel to:

- Measure confidently with high precision and sensitivity
- Ensure data consistency
- Obtain results with minimal time and effort

## Representative Working Assay Range

Analyte	Serum	Plasma
IL-1β	0.2-516	0.2-566
IL-2	2.7-4,599	4.5-4,570
IL-4	0.3-2,611	0.2-2,611
IL-5	3.7-1,354	5.0-4,355
IL-6	1.7-16,058	5.2-18,618
IL-10	0.7-8,591	1.1-11,850
IL-12 (p70)	0.6-3,993	1.7-3,994
IL-13	0.2-1,745	0.3-2,406
IFN-γ	0.5-1,814	0.7-1,814
TNF-α	0.2-1,423	0.2-2,059

# **Magnetic Bead-Based Assays**

Magnetic bead-based assays allow optional magnetic separation and automation of wash steps. This innovation greatly simplifies assay processing, eliminating the need for a vacuum manifold.

# **Time-Saving Kit Format**

- All-in-one kit
- Fewer dilution steps
- Short incubation times
- Complete protocol in less than 2 hours

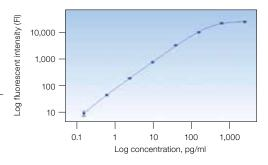
## **Performance Characteristics**

#### **Specifications at High PMT Settings**

Limit of detection	≤1 pg/ml
Precision	
Intra-assay CV	<10%
Inter-assay CV	<15%
Accuracy (% recovery)	80-120%
Cross-reactivity	≤1%
Matrices	Plasma, serum, culture supernatant,
	lysates, homogenates, and other
	biological fluids

#### **High Precision and Sensitivity**

High precision describes strong agreement between multiple measurements of the same sample. Improved sensitivity refers to how small a value you can reliably measure. Higher sensitivity is achieved only when precision is improved at lower concentrations, a characteristic feature of Bio-Plex Precision Pro assays.



Precision measurements of IL-13. Low %CVs and standard deviations are indicators of high precision. High precision at low concentrations demonstrates the sensitivity of the Bio-Plex Precision Pro human cytokine assay.



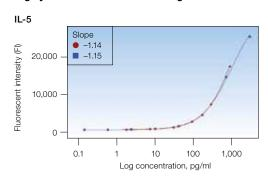
#### **Reproducible and Accurate Results**

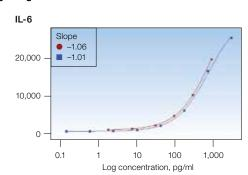
**Details of assay parameters for different targets.** Note the low %CV between experiments and the high consistency in results as demonstrated by percent recoveries close to 100%.

Target	LOD*	Inter-Assay %CV*	% Recovery**		
			111 pg/ml	9.3 pg/ml	2.3 pg/ml
IL-1β	0.10	6.1	98	106	98
IL-2	0.64	5.7	96	100	94
IL-4	0.17	9.6	104	107	102
IL-5	0.88	10.0	94	96	67
II-6	0.29	9.6	100	100	104
IL-10	0.17	6.1	100	106	100
IL-12 (p70)	0.37	5.4	99	98	88
IL-13	0.19	6.4	97	100	97
INF-γ	0.35	4.7	100	103	99
TNF-α	0.20	9.1	102	107	105

<sup>\*</sup> Limit of detection (LOD) and inter-assay %CV were obtained from plasma. Inter-assay %CV was determined from 5 separate experiments (in duplicate) at a concentration of 9.3 pg/ml.

# **Highly Consistent Results With Rigorous Standards and Quality Reagents**





Examples of parallelism between 8-point standard dilution (**a**) and 6-point spiked plasma sample dilutions (**a**) using 4-PL curve fitting. 4-PL curve fitting was used because a 6-point and an 8-point standard curve were compared. Slopes were <10% different for all analytes in kit. Parallelism of curves and similar slopes indicate minimal matrix effects.

# **Data Analysis**

Bio-Plex Precision Pro human cytokine assays can be analyzed using Bio-Plex Manager™ software version 4.0 and higher, as well as the Luminex xPONENT package and other software. When using other software, including Bio-Plex Manager 3.0 and those provided by Luminex, contact Technical Support or your Bio-Rad field applications specialist for more information.

For a current listing of Bio-Plex assays, visit us on the Web at www.bio-rad.com/bio-plex.

## **Ordering Information**

Catalog # Description

171-A1001P\* **Bio-Plex Pre** 

Bio-Plex Precision Pro Human Cytokine 10-Plex Panel, 1 x 96-well, includes coupled beads, detection antibodies, standards, controls, assay buffer, wash buffer, detection antibody diluent, streptavidin-PE, filter plate, sealing tape, serum standard diluent, plasma standard diluent, and sample diluent for the detection of IL-1β, IL-2, IL-4, IL-5, IL-6, IL-10, IL-12 (p70), IL-13, INF-γ, TNF-α

Luminex and xPONENT are trademarks of the Luminex Corporation. The Bio-Plex suspension array system includes fluorescently labeled microspheres and instrumentation licensed to Bio-Rad Laboratories, Inc. by the Luminex Corporation.





Bio-Rad Laboratories, Inc.

Life Science Group Web site www.bio-rad.com USA 800 424 6723 Australia 61 2 9914 2800 Austria 01 877 89 01 Belgium 09 385 55 11 Brazil 55 31 3689 6600 Canada 905 364 3435 China 86 21 6169 8500 Czech Republic 420 241 430 532 Denmark 44 52 10 00 Finland 09 804 22 00 France 01 47 95 69 65 Germany 089 31 884 0 Greece 30 210 777 4396 Hong Kong 852 2789 3300 Hungary 36 1 459 6100 India 91 124 4029300 Israel 03 963 6050 Italy 39 02 216091 Japan 03 6361 7000 Korea 82 2 3473 4460 Malaysia 60 3 2117 5260 Mexico 52 555 488 7670 The Netherlands 0318 540666 New Zealand 64 9 415 2280 Norway 23 38 41 30 Poland 48 22 331 99 99 Portugal 351 21 472 7700 Russia 7 495 721 14 04 Singapore 65 6415 3170 South Africa 27 861 246 723 Spain 34 91 590 5200 Sweden 08 555 12700 Switzerland 061 717 95 55 Taiwan 886 2 2578 7189 Thailand 66 2 6518311 United Kinadom 020 8328 2000

Bulletin 5629 Rev B US/EG 11-1315 1011 Sig 0211

<sup>\*\* %</sup> Recovery, observed concentration/expected x 100. % Recovery was determined by adding a known amount of protein to plasma standard diluent at each of the indicated concentrations.

<sup>\*</sup> All-in-one assay does not require separate reagent and diluent kits.