









Explore the Depths



Bio-Plex Phosphoprotein and Total Target AssaysAvailable Assays

| Assays | Phosphoprotein | Total |
|---|-----------------------|--|
| Akt Signaling | | |
| Akt (Ser ⁴⁷³) | • | • |
| GSK-3α/β (Ser ²¹ /Ser ⁹) | • | |
| Cell Cycle/Checkpoint Control | | |
| p53 (Ser ¹⁵) | • | new |
| p53 (Ser ³⁷) | new | new |
| p53 (Ser ⁴⁶) | new | new |
| Chromatin Regulation/Acetylation | | |
| Histone H3 (Ser ¹⁰) | • | |
| Immunology/Inflammation | | |
| IκB-α (Ser ³² /Ser ³⁶) | • | • |
| NF-κB p65 (Ser ⁵³⁶) | • | |
| STAT2 (Tyr ⁶⁸⁹) | • | |
| STAT3 (Ser ⁷²⁷) | new | |
| STAT3 (Tyr ⁷⁰⁵) | • | |
| STAT6 (Tyr ⁶⁴¹) | • | |
| Tyk2 (Tyr ¹⁰⁵⁴ /Tyr ¹⁰⁵⁵) | new | |
| Glucose/Energy Metabolism | | |
| IGF-IR (Tyr ¹¹³¹) | new | |
| IR-β (Tyr ¹¹⁴⁶) | new | |
| IRS-1 (Ser ⁶³⁶ /Ser ⁶³⁹) | • | |
| MAP Kinase Signaling | | |
| ATF-2 (Thr ⁷¹) | • | • |
| c-Jun (Ser ⁶³) | • | • |
| ERK1 (Thr ²⁰² /Tyr ²⁰⁴) | • | |
| ERK2 (Thr ¹⁸⁵ /Tyr ¹⁸⁷) | • | • |
| ERK1/2 (Thr ²⁰² /Tyr ²⁰⁴ , Thr ¹⁸⁵ /Tyr ¹⁸⁷) | • | |
| HSP27 (Ser ⁷⁸) | • | • |
| JNK (Thr ¹⁸³ /Tyr ¹⁸⁵) | • | • |
| MEK1 (Ser ²¹⁷ /Ser ²²¹) | • | |
| p38 MAPK (Thr ¹⁸⁰ /Tyr ¹⁸²) | • | |
| p90RSK (Thr ³⁵⁹ /Ser ³⁶³) | • | |
| | • | • |
| Neuroscience CREB (Ser ¹³³) | • | • |
| TrkA (Tyr ⁴⁹⁰) | • | |
| Translational Control | • | |
| p70 S6 kinase (Thr ⁴²¹ /Ser ⁴²⁴) | • | |
| S6 ribosomal protein (Ser ²³⁵ /Ser ²³⁶) | • | |
| | • | |
| Tyrosine Kinases | new | new |
| Bcr-Abl (Tyr ²⁴⁵) | new | TIOW TO THE PROPERTY OF THE PR |
| c-Abl (Tyr ²⁴⁵) | <u> </u> | |
| c-Abl (Tyr ⁴¹²) | new | |
| EGFR (Tyr) | • | |
| PDGF receptor-β (Tyr ⁷⁵¹) | | |
| Src (Tyr ⁴¹⁶) | new | |

^{*} You can design an x-Plex assay for combinations of assays. For more information, go to www.bio-rad.com/bio-plex/x-plex/ or contact your local Bio-Rad sales representative.

Multiplex Assays for **Signal Transduction Research**



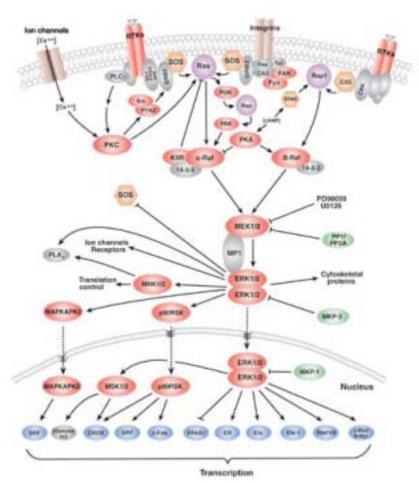
Navigate Signaling Pathways

These assays make it possible to simultaneously examine

multiple phosphorylation events involving upstream or downstream molecules in one or more cellular signaling pathways. Multiplexing thus enables you to maximize the information obtained from a single sample by permitting the analysis of more than one target protein at a time, with minimal sample volume requirements and minimal hands-on time. Whether you're evaluating the phosphorylation states of specific phosphoproteins or the expression levels of total target proteins, it's now quicker and easier to get the data you're looking for.



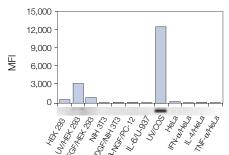
CST antibodies exclusively developed and validated for Bio-Plex phosphoprotein and total target assays.

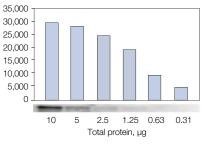


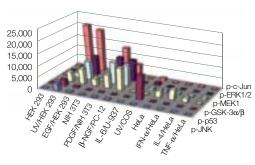
 $\label{eq:MAPK/ERK} \textbf{MAPK/ERK in growth and differentiation.} \ \textbf{Courtesy of CST}.$

Chart Phosphorylation Events

Bio-Plex phosphoprotein assays and Bio-Plex total target assays are bead-based multiplexable assays that detect the phosphorylation and expression of proteins in lysates derived from cell culture or tissue samples. These 96-well microplate-formatted assays allow profiling of the specific phosphorylation states and expression levels of multiple proteins using only two wells and as little as 25 µl of lysate per well. The Bio-Plex total target assay reports the abundance of the target protein in one well, while the Bio-Plex phosphorytein assay reports the phosphorylation level of the same protein in a separate well







Comparison of Bio-Plex phosphoprotein assays with western blots. Left, detection of phosphorylated p53 (Ser¹5) in 12 samples from 6 cell lines with various treatments. Right, detection of phosphorylated p53 in dose-response study of ultraviolet (UV)-treated HT-29 cell lysates. Upper panels, Bio-Plex assays; lower panels, western blots.

Bio-Plex 6-plex phosphoprotein assay analysis. Activation of phospho-JNK (a), p53 (a), GSK-3 α / β (a), MEK1 (a), ERK1/2 (a), and c-Jun (a) was attenuated in HEK 293, NIH 3T3, PC-12, U-937, COS, and HeLa cells treated with different ligands or stress-related methods.

Limitless Combinations

We are committed to the continual introduction of new assays to increase your multiplexing options. Cell Signaling Technology (CST) is now developing highly specific antibodies exclusively for Bio-Rad's phosphorylation state-specific Bio-Plex assays. This partnership combines Bio-Rad's expertise in bead-based assay development and CST's expertise in antibody development. Check in with us often to stay up-to-date on our new releases!

Leading to Results

Bio-Rad's phosphorylation state-specific Bio-Plex assays feature:

- Highly specific antibodies exclusively developed and validated by CST
- Higher-throughput 96-well microplate format
- Higher-specificity sandwich format that minimizes cross-reaction with other cellular proteins
- Direct measurement of kinases activated within the cell
- Simplified sample preparation with the Bio-Plex cell lysis kit, a kit specifically developed to simplify preparation of cell culture and tissue sample lysates. Lysates prepared with this protocol can be analyzed with any of the Bio-Plex assays or western blotting (request bulletin 3033)

Flexible and Convenient Formats

Bio-Plex phosphoprotein and total target assays are available as singleplex or premixed multiplex assays.

- Singleplex assays are designed to be flexible. You can
 use them individually to test for a single
 phosphoprotein at a time, or you can combine them
 to create a multiplex assay to test for a specific set of
 phosphoproteins in a single sample
- Premixed multiplex assays are the more convenient format for repeat testing of a specific set of phosphoproteins: The coupled beads are premixed and quality-tested at Bio-Rad, as are the detection antibodies. Custom-premixed assays are available through our online x-Plex™ assay service at www.bio-rad.com/bio-plex/x-plex/

Specifications*

| Reactive species | Human, mouse, rat, monkey |
|-------------------------|---|
| Matrices | Cell culture lysate, tissue lysate |
| Sample volume | 25 μΙ |
| Limit of detection | <10 µg/ml of total protein |
| Precision | Intra-assay CV <15% Inter-assay CV <25% |
| Multiplexing capability | Yes |
| Storage conditions | 2–8°C for coupled beads and detection antibodies –20°C for lysates (shipped separately) |
| Stability** | 12 months |

- Values vary by assay.
- ** Check label for expiration date.

What You Need for Phosphoprotein Detection



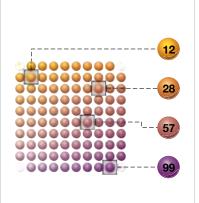
Bio-Plex phosphoprotein assays and Bio-Plex total target assays — include coupled beads, detection antibodies, and lysates to test for specific proteins of interest in lysate samples.



Bio-Plex cell lysis kit — includes cell lysis buffer, cell wash buffer, factor 1, and factor 2; essential for optimal lysis of your cell culture or tissue samples.

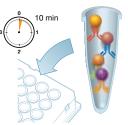


Bio-Plex phosphoprotein detection reagent kit — includes assay buffer, wash buffer, antibody diluent, resuspension buffer, streptavidin-PE, 96-well filter plate, sealing tape, and instructions required to prepare assays and acquire data.



Bio-Plex Immunoassay WorkflowFor Phosphoprotein and Total Target Assays

Bio-Plex assays
are designed using
microscopic beads, each
with a different color
code (spectral address)
to permit discrimination
of individual assays.
Beads are dyed with
different ratios of two
fluorophores and are
thus classified into 100
unique bead regions
(xMAP technology).



1 Coupled Beads

A Bio-Plex assay uses a selection of beads with different spectral addresses, each coupled to antibodies against a different target.

- Add coupled beads to wells of a 96-well plate
- Wash



2 Samples

Tissue or cell lysates (prepared with a Bio-Plex cell lysis kit) can be used with Bio-Plex assays.

- Add samples to wells containing coupled beads
- Incubate overnight (or 15–18 hr)
- Wash

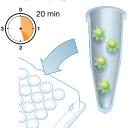
Incubate 15-18 hr



(3) Detection Antibodies

Biotin-labeled detection antibodies are specific for secondary epitopes on each target.

- Add detection antibodies to wells
- Incubate 30 min
- Wash



(4) Reporter

Fluorescently labeled streptavidin reporter binds to the biotin-labeled detection antibodies.

- Add reporter to wells
- Incubate 10 min
- Rinse
- Resuspend in assay buffer



(5) Assay

In the Bio-Plex array reader, a red classification laser and a green reporter laser illuminate individual beads to identify each bead's spectral address and associated reporter signal.

- Dyed beads are identified by their internal fluorescent signature (bead region)
- Level of target bound to beads is indicated by intensity of reporter signal
- Multiplex data are reported simultaneously

Ordering Information

| Ordering in | normation | |
|---|--|--|
| Catalog # | Description | |
| Bio-Plex Phosp | hoprotein Singleplex Assays,*1 x 96-well | |
| 171-V21075 | Bio-Plex Phospho-Akt (Ser473) Assay | |
| 171-V21620 | Bio-Plex Phospho-ATF-2 (Thr71) Assay | |
| 171-V27145 | Bio-Plex Phospho-Bcr-Abl (Tyr245) Assay | |
| 171-V27545 | Bio-Plex Phospho-c-Abl (Tyr245) Assay | |
| 171-V27745 | Bio-Plex Phospho-c-Abl (Tyr412) Assay | |
| 171-V24356 | Bio-Plex Phospho-c-Jun (Ser ⁶³) Assay | |
| 171-V26119 | Bio-Plex Phospho-CREB (Ser133) Assay | |
| 171-V23120** | Bio-Plex Phospho-EGFR (Tyr) Assay | |
| 171-V21938 | Bio-Plex Phospho-ERK1 (Thr ²⁰² /Tyr ²⁰⁴) Assay | |
| 171-V20438 | Bio-Plex Phospho-ERK2 (Thr185/Tyr187) Assay | |
| 171-V22238 | Bio-Plex Phospho-ERK1/2 (Thr ²⁰² /Tyr ²⁰⁴ , | |
| | Thr ¹⁸⁵ /Tyr ¹⁸⁷) Assay | |
| 171-V23318 | Bio-Plex Phospho-GSK-3α/β (Ser ²¹ /Ser ⁹) Assay | |
| 171-V24777 | Bio-Plex Phospho-Histone H3 (Ser10) Assay | |
| 171-V24551 | Bio-Plex Phospho-HSP27 (Ser78) Assay | |
| 171-V27343 | Bio-Plex Phospho-IGF-IR (Tyr1131) Assay | |
| 171-V20758 | Bio-Plex Phospho-IκB-α (Ser ³² /Ser ³⁶) Assay | |
| 171-V27943 | Bio-Plex Phospho-IR-β (Tyr1146) Assay | |
| 171-V25576 | Bio-Plex Phospho-IRS-1 (Ser636/Ser639) Assay | |
| 171-V21034 | Bio-Plex Phospho-JNK (Thr183/Tyr185) Assay | |
| 171-V25340 | Bio-Plex Phospho-MEK1 (Ser ²¹⁷ /Ser ²²¹) Assay | |
| 171-V24937 | Bio-Plex Phospho-NF-κB p65 (Ser ⁵³⁶) Assay | |
| 171-V21336 | Bio-Plex Phospho-p38 MAPK (Thr180/Tyr182) Assay | |
| 171-V25153 | Bio-Plex Phospho-p53 (Ser15) Assay | |
| 171-V28353 | Bio-Plex Phospho-p53 (Ser37) Assay | |
| 171-V28153 | Bio-Plex Phospho-p53 (Ser46) Assay | |
| 171-V24155 | Bio-Plex Phospho-p70 S6 Kinase (Thr421/Ser424) | |
| | Assay | |
| 171-V23535 | Bio-Plex Phospho-p90RSK (Thr359/Ser363) Assay | |
| 171-V25957 | Bio-Plex Phospho-PDGF Receptor-β (Tyr ⁷⁵¹) Assay | |
| 171-V26741 | Bio-Plex Phospho-Src (Tyr ⁴¹⁶) Assay | |
| 171-V25374** | Bio-Plex Phospho-S6 Ribosomal Protein | |
| | (Ser ²³⁵ /Ser ²³⁶) Assay | |
| 171-V23732 | Bio-Plex Phospho-STAT2 (Tyr689) Assay | |
| 171-V26952 | Bio-Plex Phospho-STAT3 (Ser727) Assay | |
| 171-V22552 | Bio-Plex Phospho-STAT3 (Tyr ⁷⁰⁵) Assay | |
| 171-V25772 | Bio-Plex Phospho-STAT6 (Tyr ⁶⁴¹) Assay | |
| 171-V23973 | Bio-Plex Phospho-TrkA (Tyr490) Assay | |
| 171-V26533 | Bio-Plex Phospho-Tyk2 (Tyr1054/Tyr1055) Assay | |
| Bio-Plex Premixed Phosphoprotein Assay Panels | | |
| X700000A1B | Bio-Plex Phospho 3-Plex Panel, 1 x 96-well, includes | |

| X700000A1B | Bio-Plex Phospho 3-Plex Panel, 1 x 96-well, includes |
|------------|---|
| | coupled beads, detection antibodies, and lysates for the |
| | detection of phosphorylated GSK-3 α/β , p70 S6 kinase, |
| | and STAT3 |

X70000CLDZ

Bio-Plex Phospho 3-Plex Panel, 1 x 96-well, includes coupled beads, detection antibodies, and lysates for the detection of phosphorylated ATF-2, NF-κB p65, and

p90RSK

X7000001RD Bio-Plex Phospho 5-Plex Panel, 1 x 96-well, includes coupled beads, detection antibodies, and lysates for the detection of phosphorylated Akt, ERK1/2, $I\kappa B-\alpha$, JNK, and p38 MAPK

* For multiplexing capabilities of specific assay combinations, request bulletin 5483, or visit us on the Web at www.bio-rad.com/bio-plex/



| Bio-Plex Total Target Singleplex Assays* | |
|--|--|
| 171-V31075 | Bio-Plex Total Akt Assay, 1 x 96-well |
| 171-V31620 | Bio-Plex Total ATF-2 Assay, 1 x 96-well |
| 171-V37145 | Bio-Plex Total Bcr-Abl Assay, 1 x 96-well |
| 171-V34356 | Bio-Plex Total c-Jun Assay, 1 x 96-well |
| 171-V36119 | Bio-Plex Total CREB Assay, 1 x 96-well |
| 171-V30438 | Bio-Plex Total ERK2 Assay, 1 x 96-well |
| 171-V32238 | Bio-Plex Total ERK1/2 Assay, 1 x 96-well |
| 171-V34551 | Bio-Plex Total HSP27 Assay, 1 x 96-well |
| 171-V30758 | Bio-Plex Total IκB-α Assay, 1 x 96-well |
| 171-V31034 | Bio-Plex Total JNK Assay, 1 x 96-well |
| 171-V35340 | Bio-Plex Total MEK1 Assay, 1 x 96-well |
| 171-V31336 | Bio-Plex Total p38 MAPK Assay, 1 x 96-well |
| 171-V35153 | Bio-Plex Total p53 Assay, 1 x 96-well |
| 171-V33535 | Bio-Plex Total p90RSK Assay, 1 x 96-well |

Bio-Plex Premixed Total Target Assay Panels

| X9000001TK | Bio-Plex Total 5-Plex Panel, 1 x 96-well, includes |
|------------|--|
| | coupled beads, detection antibodies, and lysates for the |
| | detection of Akt_ERK1/2_lxR-q_INK_and n38 MAPK |

Bio-Plex Reagent Kits

| 171-304004 | Bio-Plex Phosphoprotein Detection Reagent Kit, |
|------------|--|
| | 1 x 96-well |
| 171-304005 | Bio-Plex Phosphoprotein Detection Reagent Kit, |
| | 10 x 96-well |

Bio-Plex Sample Preparation Kits

| 171-304011 | Bio-Plex Cell Lysis Kit, 1 x 96-well |
|------------|---------------------------------------|
| 171-304012 | Bio-Plex Cell Lysis Kit. 10 x 96-well |

x-Plex Assay Service

These assays are custom-premixed and quality-tested at Bio-Rad. Select your desired combination of Bio-Plex phosphoprotein or total target assays online at www.bio-rad.com/bio-plex/x-plex/
For more information, request bulletin 2905.



Cell Signaling Technology and the Cell Signaling Technology logo are trademarks of Cell Signaling Technology. xMAP is a trademark of Luminex Corporation. The Bio-Plex suspension array system includes fluorescently labeled microspheres and instrumentation licensed to Bio-Rad Laboratories, Inc. by the Luminex Corporation.



Bio-Rad Laboratories, Inc.

Life Science Group Web site www.bio-rad.com USA 800 4BIORAD Australia 61 02 9914 2800 Austria 01 877 89 01 Belgium 09 385 55 11 Brazil 55 21 3237 9400 Canada 905 712 2771 China 86 21 6426 0808 Czech Republic 420 241 430 532 Denmark 44 52 10 00 Finland 09 804 22 00 France 01 47 95 69 65 Germany 089 318 84 0 Greece 30 210 777 4396 Hong Kong 852 2789 3300 Hungary 36 1 455 8800 India 91 124 4029300 Israel 03 963 6050 Italy 39 02 216091 Japan 03 5811 6270 Korce 82 2 3473 4460 Mexico 52 555 488 7670 The Netherlands 0318 540666 New Zealand 0508 805 500 Norway 23 38 41 30 Poland 48 22 331 99 99 Portugal 351 21 472 7700 Russia 7 495 721 14 04 Singapore 65 6415 3188 South Africa 27 861 246 723 Spain 34 91 590 5200 Sweden 08 555 12700 Switzerland 061 717 95 55 Taiwan 886 2 2578 7189 United Kingdom 020 8328 2000

^{**} This assay cannot be multiplexed.